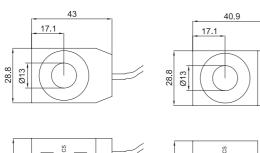
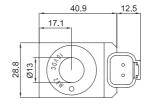
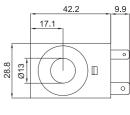
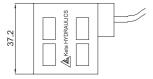
Coil Must Be Installed With Letter Up

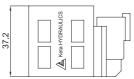




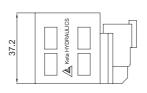


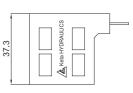
Unit=Millimeters





12.5



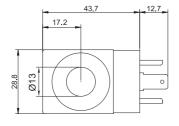


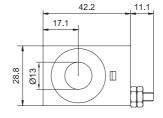
SINGLE LEAD

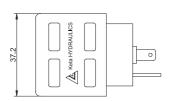
Model:LC2-08-S-*DR(16W)
DEUTSCH CONNECTOR

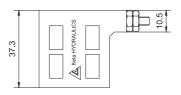
Model:LC9-08-S-*DR(25W)
DEUTSCH CONNECTOR

DOUBLE SPADE





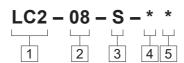




HIRSCHMANN

Model:LC2-08-S-*E Single Stud 8-32 Male Stud With 2 Brass Nuts

TO ORDER



1 Function

LC2=Solenoid Coil

2 Size

08=08 Size

3 Shape S=Square 4 Coil Voltage

1=12 VDC RED LEAD 2=24 VDC BLUE **LEAD** 3=110VAC **BLACK** LEAD 4=220VAC YELLOW **LEAD** 5=10 VDC GRAY **LEAD** 7=48 VDC **ORANGE** LEAD 8=24 VAC **BROWN LEAD** 5 Coil Connector Type

D= Double Lead

S= Single Lead

H= Hirschmann

DR= Deutsch Connector(Water-proof Coil)

E= Single Stud

B= Double Spade