LSV2-10-45

4-Way,2-Position, Spool-type Solenoid Valve

DESCRIPTION

A solenoid operated, 4-way, 2-position, spool-type cartridge valve.

OPERATION

When de-energized, the valve allows flow from 3 to 1 while blocking 4 and 2. When energized, the cartridge's spool shifts to allow flow from 3 to 4, as well as from 2 to 1.

SYMBOL

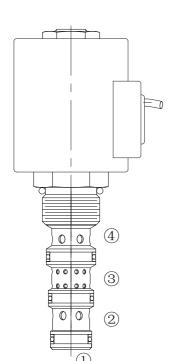


SPECIFICATIONS

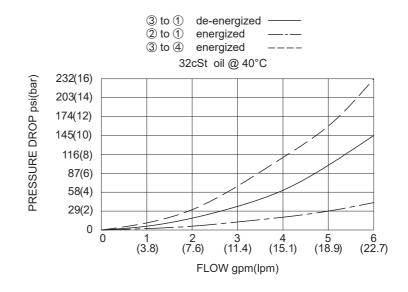
Operating Pressure	207bar
Flow	See PRESSURE DROP VS.FLOW graph
Internal Leakage	82 cc/min max. at 207bar
Temperature	-40°F to +212°F(-40°C to +100°C)
Coil Duty Rating	Continuous from 85% to 115% of nominal voltage
Filtration	See Page N-1
Fluids	Mineral-based fluids with viscosities of 7.4 to 420 cSt.
Cavity	10-4,See page M-2

Housing Material

6061-T6 aluminum alloy rated at 207Bar, Steel & Ductile iron rated at 350Bar

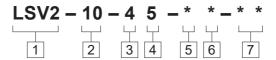


PRESSURE DROP VS.FLOW





TO ORDER



1 Function

LSV2=Solenoid Valve

2 Size

10= 10 Size

3 Flow Path

4= 4-Way

4 Style

5=Port 3 to Port1 When De-Energized 5 Coil Voltage

1=12 VDC 2=24 VDC 3=110 VAC 4=220 VAC 5=10 VDC

6 Coil Connector Type

D= Double Lead

H= Hirschmann

C= Conduit

ER= Deutsch Connector(Water-proof Coil)

B= Double Spade

7 Port Size

Omit= None 6T=SAE6

8T=SAE8

2G=G 1/4 3G=G 3/8

See page K-6 for detail of housing

X Other port sizes are available

INSTALLATION DIMENSIONS

Coil Must Be Installed With Letter Up

Unit=Millimeters

