LSV2-10-4 NO

4-Way,2-Position, Spool-type Solenoid Valve

DESCRIPTION

A solenoid operated, 4-way, 2-position, spool-type cartridge valve.

OPERATION

When de-energized, the valve allows flow from 3 to 4 or from 4 to 3 and from 2 to 1 or from 1 to 2. When energized, the cartridge's spool shifts to block flow at all ports.

Operation of Manual Override Option

To override, push button in, twist counterclockwise 180° and release. In this position, valve will remain detented in the shifted condition. To return to normal operation, push button in, twist clockwise 180° and release. Override will be detented in this position.

SYMBOL

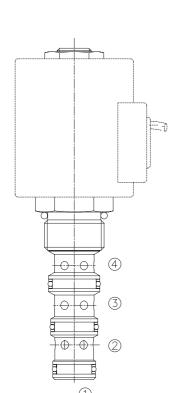


SPECIFICATIONS

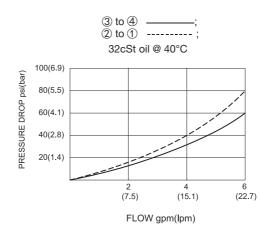
Operating Pressure	207bar
Flow	See PERFORMANCE CHARACTERISTIC graph.
Internal Leakage	82cc/min max. at 207bar
Temperature	-40°F to +212°F(-40°C to +100°C)
Coil Duty Rating	Continuous from 85% to 115% of nominal voltage
Filtration	See page N-1
Fluids	Mineral-based fluids with viscosities of 7.4 to 420 cSt.
Cavity	10-4,See page M-2

Housing Material

6061-T6 aluminum alloy rated to 207bar, Steel & Ductile iron rated to 350bar



PRESSURE DROP VS.FLOW





TO ORDER



1 Function

LSV2=Solenoid Valve

2 Size

10=10 Size

3 Flow Path

4=4-Way

4 Style

NO=Normally Open

5 Manual Override Options

Omit=None

M=Manual Override

6 Coil Voltage

5=10

1=12 **VDC 2**=24 **VDC** 3=110 VAC 4=220 VAC **VDC**

Coil Connector Type

D= Double Lead

H= Hirschmann

C= Conduit

ER= Deutsch Connector(Water-proof Coil)

B= Double Spade

8 Port Size

Omit=None

6T=SAE 6

8T=SAE 8

2G=G 1/4

3G=G 3/8

X See page K-6 for detail of

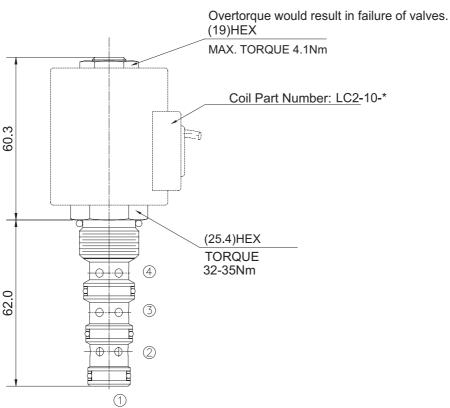
housing

X Other port sizes are available

INSTALLATION DIMENSIONS

Coil Must Be Installed With Letter Up

Unit=Millimeters



Keta Hydraulics-2023 A-150